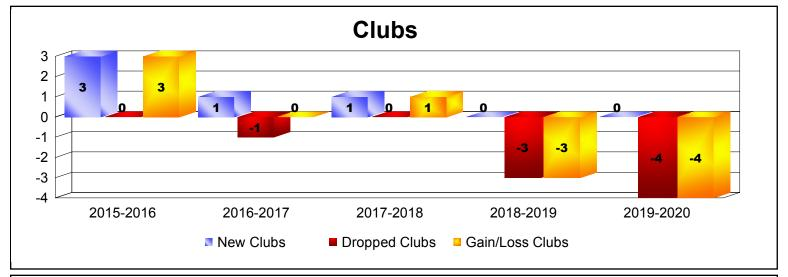
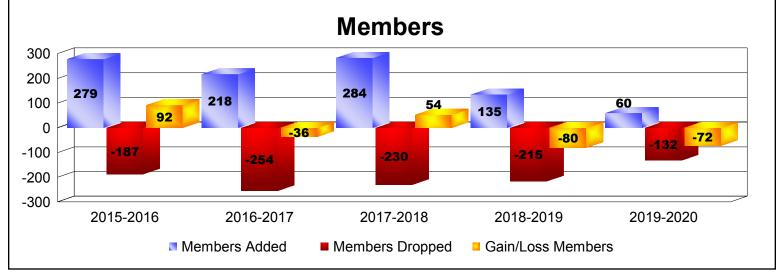
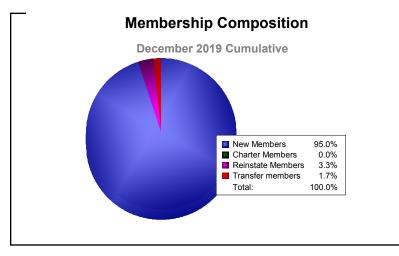
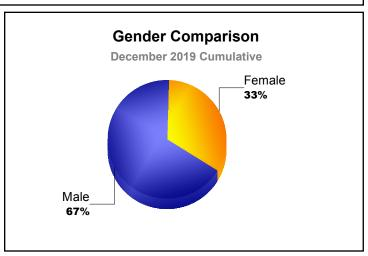
District 2 A1 As of December 2019 Cumulative

Year	New Clubs	Dropped Clubs	Gain/ Loss Clubs	New Members	Charter Members	Reinstate Members	Transfer Members	Total Member Added	Total Members Dropped	Gain/ Loss Members
2015-2016	3	0	3	177	82	12	8	279	-187	92
2016-2017	1	-1	0	185	26	1	6	218	-254	-36
2017-2018	1	0	1	247	23	7	7	284	-230	54
2018-2019	0	-3	-3	117	1	8	9	135	-215	-80
2019-2020	0	-4	-4	57	0	2	1	60	-132	-72
Average	1	-2	-1	157	26	6	6	195	-204	-8









MBR0065 Page 1 of 1 1/6/2020 4:31:14AM